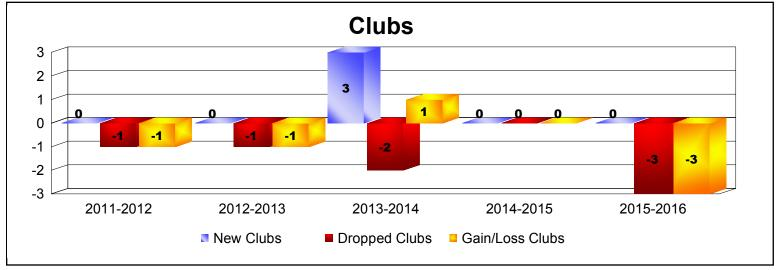
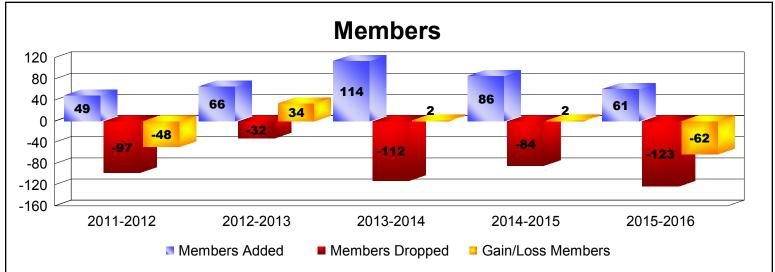
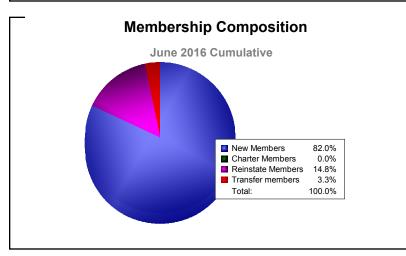
District J 2

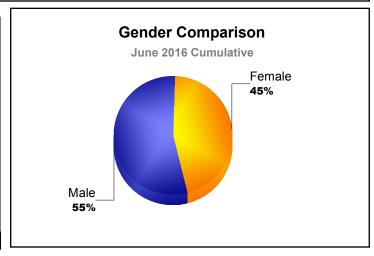
As of June 2016 Cumulative

Year	New Clubs	Dropped Clubs	Gain/ Loss Clubs	New Members	Charter Members	Reinstate Members	Transfer Members	Total Member Added	Total Members Dropped	Gain/ Loss Members
2011-2012	0	-1	-1	47	0	1	1	49	-97	-48
2012-2013	0	-1	-1	63	0	2	1	66	-32	34
2013-2014	3	-2	1	45	65	2	2	114	-112	2
2014-2015	0	0	0	76	1	3	6	86	-84	2
2015-2016	0	-3	-3	50	0	9	2	61	-123	-62
Average	1	-1	-1	56	13	3	2	75	-90	-14









MBR0065 Page 1 of 1 9/15/2016 10:46:39AM